Yamakawa Yukinori World Heritages Studies, Graduate School of Comprehensive Human Sciences, University of Tsukuba

Area



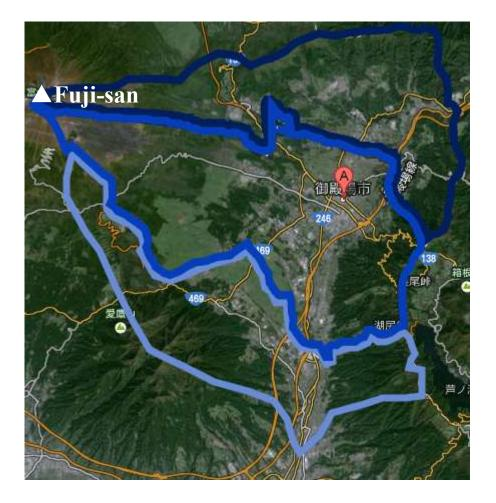




1936 Fuji-Hakone National Park 1955 Izu area was incorporated 1966 Izu-shichitou Quasi-National Park was incorporated

2013 World Heritage "SACRED PLACE AND SOURCE OF ARTISTIC INSPIRATION"

Fuji-san have another values!!



Hoku-sun area

Oyama Town Gotemba City Susono City

Gotemba City in 1965

Photo by Miyamoto Tsuneichi http://www.towatown.jp/database/




cut and get kaya in 1975



御殿場市史別巻考古・民俗編 1982

Take-Gouri



裾野市史第7巻資料編民俗 1997

hakone-dake suzu-dake



御殿場市史別巻考古・民俗編 1982

Fuji-san erupted in 1707



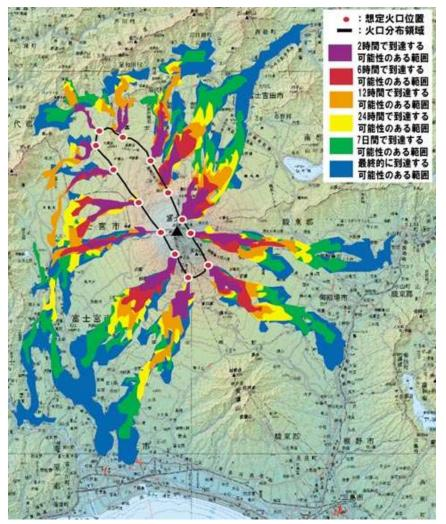
http://blog.goo.ne.jp/ky2790/e/94e8db30989b79a3afb945e84d0102b2

The Hoei creter



http://hellonavi.jp/shimizu/shisetsu/101.html

Hazard Map



http://www.fujigoko.tv/mtfuji/vol2/

By learning about the culture of the region, we can achieve sustainable development around National Park.

